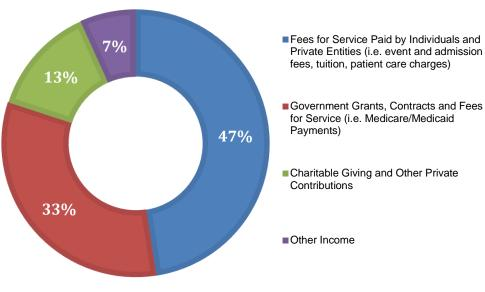
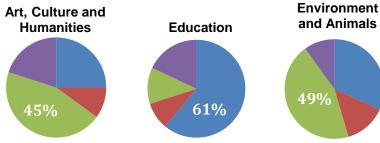
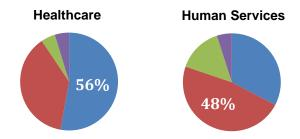
## America's Nonprofit Sector - Revenues



## The Economic Health of the Nonprofit Sector Depends Upon Maintaining Diverse Sources of Revenue (1)

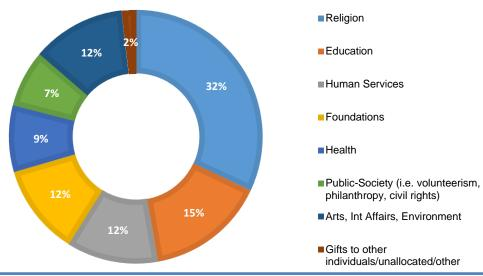






## Americans Support the Effective and Diverse work of Nonprofits

- 62.8 million American adults volunteer 8.7 billion hours of service in 2014, the equivalent of over 5 million full-time jobs and worth \$179.2 billion.
- On an average day, 16.0 million Americans contribute to their communities through nonprofit volunteering. (3)
- Charitable giving was \$373.25 billion in 2015, with more than two thirds of taxpayers giving to charitable causes each year.



## Sources

- (1) **Urban Institute**, National Center for Charitable Statistics (NCCS), "The Nonprofit Sector in Brief 2015;" "The Nonprofit Almanac 2012;" Revenue Sources for Reporting Public Charities: NCCS calculations of IRS Statistics of Income Division Exempt Organizations Sample (2007); NCCS Core Files (2010) **I American Hospital Association** (AHA) 2010 survey **I National Health Accounts**, produced by CMS. p.156.
- (2) **Urban Institute**, National Center for Charitable Statistics. 2015. "The Nonprofit Sector In Brief 2015: Public Charities, Giving, and Volunteering." Brice McKeever. <a href="http://www.urban.org/sites/default/files/alfresco/publication-pdfs/2000497-The-Nonprofit-Sector-in-Brief-2015-Public-Charities-Giving-and-Volunteering.pdf">http://www.urban.org/sites/default/files/alfresco/publication-pdfs/2000497-The-Nonprofit-Sector-in-Brief-2015-Public-Charities-Giving-and-Volunteering.pdf</a>.
- (3) Ibid.
- (4) **Giving USA**, The Annual Report on Philanthropy for the Year 2015 (2016). Chicago: Giving USA Foundation.